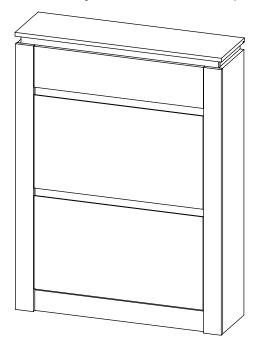
Thank you for purchasing the Canyon Shoe Cabinet.

Please read the instructions carefully to ensure safe operation of this product.



Size: 81 x 24 x 108 cm (WDH)

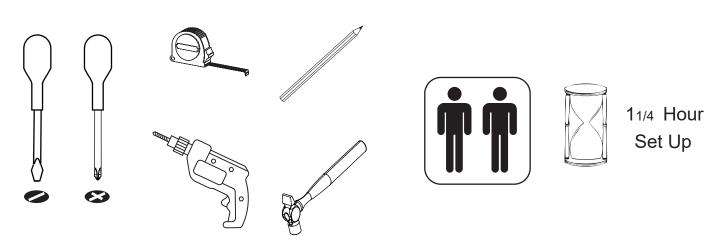
Colour: Dark Oak

PLEASE READ this sheet prior to assembly to familiarise yourself with the various stages of construction.

Carefully open the pack supplied and check the contents against the parts and fittings check list. Do not destroy any of the packaging until you are certain that you have all the necessary parts for the assembly.

CAUTION: There are small components used in the construction of this unit. These loose items should be kept away from young children whilst assembling your unit to avoid the danger of choking.

Tools Required



Version 1 - 210821

PO No:

Page 1 of 18

IMPORTANT - READ CAREFULLY - RETAIN THESE INSTRUCTIONS FOR FUTURE REFERENCE.

INFORMATION

- This product is designed to hold 12Kg in total, spread evenly over the whole unit.
- Do not exceed this weight.
- We recommend that this unit is assembled in the room intended for use.
- When you are ready to start, make sure that you have the right tools, plenty of space and a clean, dry area for assembly.
- Unwrap all packaging materials and place the components on top of the carton box or on a clean floor to prevent them from scratching.
- Check the pack and make sure you have all the parts listed.
- Ensure that this product is fully assembled as illustrated before use.
- · Check all screws or bolts are tightened and inspect regularly.
- Tools not included unless specified in parts list.

WARNINGS

- This product should only be used on a firm and level floor.
- Keep small parts out of reach of children.
- Make sure the base remain in contact with the floor.
- DO NOT use power tools to construct this product.
- DO NOT tighten screws until parts are assembled or as advised in this guide.
- DO NOT over tighten screws or bolts.
- DO NOT use this product if parts are missing, damaged or worn.
- DO NOT sit or stand on the product.
- This is a slim unit so, for safety, it is designed to fix to the wall securely using the metal anti-tilt bracket (U). These are to prevent the cabinet tipping over and causing damage or an accident. It is essential for the safety of you and your children, the cabinet is not free-standing.
- N.B. When drilling the wall to fix the Anti-tilt bracket, always be sure the area to be drilled is free from hidden electrical wiring or gas / water pipes.
- Carefully assess the suitability of the wall to ensure that the fastening device will withstand the load and forces generated. Walls can be quite different in construction so fixings are not supplied - choose the most suitable fixing for your wall type - if in doubt consult an expert.

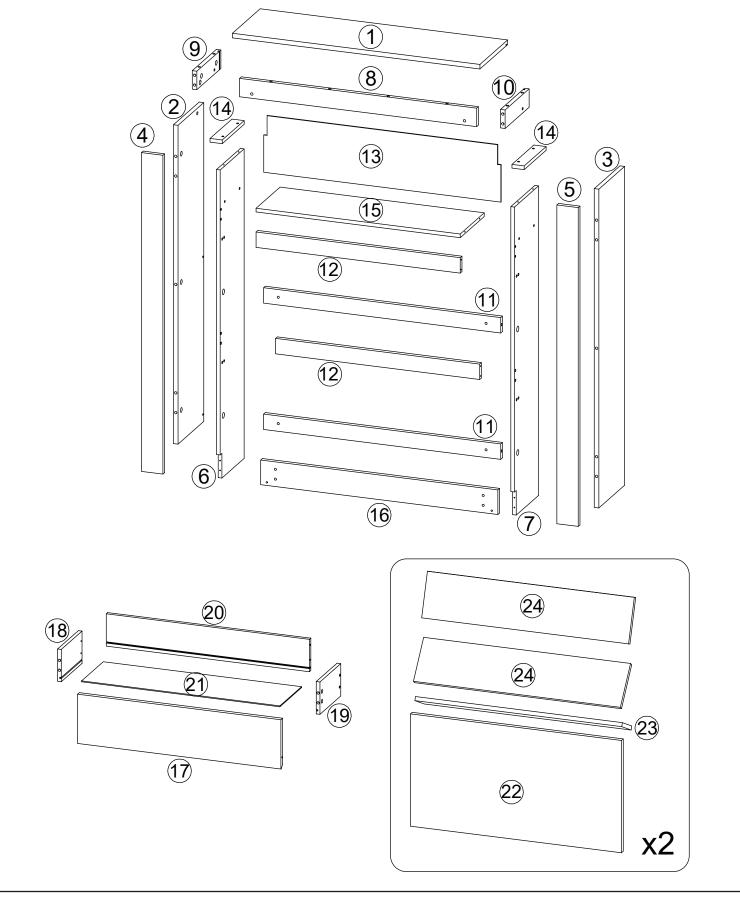
CARE INFORMATION

- To clean, wipe with a damp cloth.
- Never use scourers, abrasives or chemical cleaners.
- Do not use solvent based cleaners or detergents as they can bleach or damage the product.

Parts and Fittings Checklist

Please check the pack contents before assembling the product. If any components are missing, please contact your retailer.

The fittings pack contains small items that should be kept away from children.

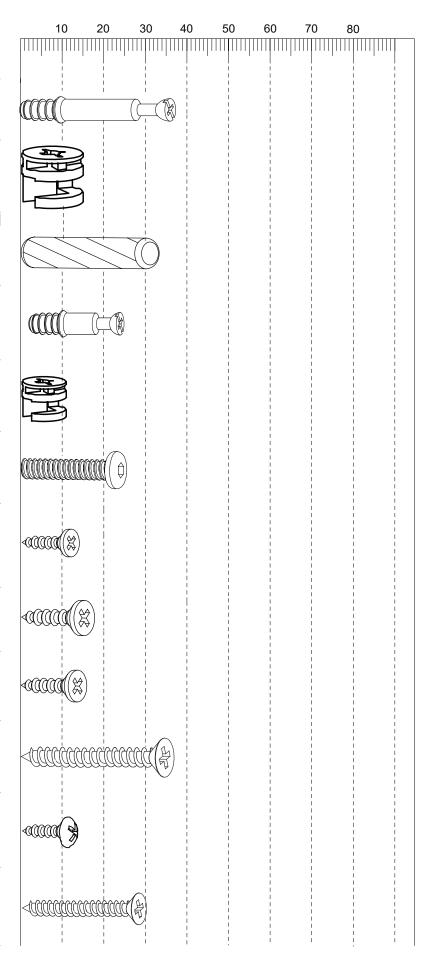


All parts are packed in one carton

Description: Top Panel Oty: 1	1	2	3	
Qty: 1 Qty: 1 Qty: 1 Qty: 1 Size: 810 x 240 x 15 mm Carton No: 1/1 Carton No: 1/1 Carton No: 1/1 4 5 6 Description: LH Front Upright Qty: 1 Description: RH Front Upright Qty: 1 Description: LH Inner Side Qty: 1 Carton No: 1/1 Size: 1035 x 70 x 15 mm Size: 1005 x 208 x 12 mm Carton No: 1/1 Carton No: 1/1 7 8 9 Description: RH Inner Side Qty: 1 Description: Front Decor Rail Qty: 1 Description: LH Decor Rail Qty: 1 Size: 1005 x 208 x 12 mm Carton No: 1/1 Carton No: 1/1 10 11 12 Description: RH Decor Rail Qty: 1 Description: Back Rail Qty: 2 Description: Front Rail Qty: 1 Size: 208 x 60 x 15 mm Size: 776 x 50 x 15 mm Carton No: 1/1 Carton No: 1/1 13 14 15 Description: Front Rail Qty: 2 Qty: 2 Size: 668 x 50 x 15 mm Carton No: 1/1 Description: Back Panel Qty: 1 Description: Cover Rail Qty: 1 Description: Fixed Shelf Qty: 1 Si	Description: Top Panel	-		
Size: 1035 x 240 x 15 mm	· ·	•	•	
Carton No: 1/1 Carton No: 1/1 Carton No: 1/1 Carton No: 1/1 4 5 6 Description: LH Front Upright Qty: 1 Description: RH Front Upright Qty: 1 Description: LH Inner Side Qty: 1 Garton No: 1/1 Size: 1035 x 70 x 15 mm Size: 1005 x 208 x 12 mm Carton No: 1/1 Carton No: 1/1 Carton No: 1/1 Description: RH Inner Side Qty: 1 Description: Front Decor Rail Qty: 1 Description: LH Decor Rail Qty: 1 Cy: 1 Size: 1005 x 208 x 12 mm Size: 776 x 60 x 15 mm Carton No: 1/1 Carton No: 1/1 Description: Front Decor Rail Qty: 1 Description: Size: 208 x 60 x 15 mm Size: 208 x 60 x 15 mm Carton No: 1/1 Description: Back Rail Qty: 2 Qty: 2 Qty: 2 Size: 208 x 60 x 15 mm Size: 776 x 50 x 15 mm Size: 668 x 50 x 15 mm Carton No: 1/1 Carton No: 1/1 Carton No: 1/1 Description: Back Panel Qty: 1 Description: Cover Rail Qty: 2 Qty: 1 Carton No: 1/1 Size: 190 x 40 x 12 mm Size: 668 x 208 x 12 mm Carton No: 1/1 The Description: Descrip	-	_		
Description: LH Front Upright Qty: 1 Size: 1035 x 70 x 15 mm Carton No: 1/1 Description: RH Decor Rail Qty: 1 Qty: 1 Qty: 1 Qty: 2 Qty: 1 Qty: 1 Qty: 1 Qty: 1 Qty: 1 Qty: 2 Qty: 3 Qty: 4 Qty: 1 Qty: 2 Qty: 1				
Description: LH Front Upright Qty: 1	,			
Qty: 1 Qty: 1 Qty: 1 Qty: 1 Qty: 1 Qty: 1 Size: 1035 x 70 x 15 mm Size: 1005 x 208 x 12 mm Size: 1005 x 208 x 12 mm Size: 1005 x 208 x 12 mm Carton No: 1/1 Size: 1005 x 208 x 12 mm Qty: 1 Size: 1005 x 208 x 12 mm Qty: 1 Qty: 2 Qty: 1 Qty: 1 Qty: 1 Qty: 1 Qty: 1	'			
Size: 1035 x 70 x 15 mm Size: 1035 x 70 x 15 mm Size: 1005 x 208 x 12 mm Carton No: 1/1 7 8 9 Description: RH Inner Side Qty: 1 Description: Front Decor Rail Qty: 1 Description: LH Decor Rail Qty: 1 Size: 1005 x 208 x 12 mm Size: 776 x 60 x 15 mm Size: 208 x 60 x 15 mm Carton No: 1/1 Carton No: 1/1 Carton No: 1/1 Description: RH Decor Rail Qty: 1 Description: Back Rail Qty: 2 Description: Front Rail Qty: 2 Size: 208 x 60 x 15 mm Size: 776 x 50 x 15 mm Description: Front Rail Qty: 2 Size: 208 x 60 x 15 mm Carton No: 1/1 Carton No: 1/1 Carton No: 1/1 Description: Carton No: 1/1 Carton No: 1/1 Description: Back Panel Qty: 1 Description: Cover Rail Qty: 2 Description: Fixed Shelf Qty: 1 Size: 190 x 40 x 12 mm Size: 668 x 208 x 12 mm Size: 668 x 208 x 12 mm Carton No: 1/1 Carton No: 1/1 Carton No: 1/1 Description: LH Drawer Side Qty: 1 Size: 190 x 40 x 12 mm Size: 668 x 208 x 12 mm Size: 193 x 105 x 12 mm Size: 193 x 105 x 12 mm Carton No: 1/1 Description: Drawer Back Qty: 1 Description: Drawer Back Qty: 1	_		•	
Carton No: 1/1 Carton No: 1/1 Carton No: 1/1 Carton No: 1/1 7 8 9 Description: RH Inner Side Qty: 1 Description: Front Decor Rail Qty: 1 Description: LH Decor Rail Qty: 1 Size: 1005 x 208 x 12 mm Size: 776x 60 x 15 mm Carton No: 1/1 Carton No: 1/1 10 11 12 Description: RH Decor Rail Qty: 1 Description: Back Rail Qty: 2 Description: Front Rail Qty: 2 Size: 208 x 60 x 15 mm Size: 776 x 50 x 15 mm Carton No: 1/1 Description: Front Rail Qty: 2 Carton No: 1/1 Carton No: 1/1 Carton No: 1/1 Taton No: 1/1 Description: Front Rail Qty: 2 Carton No: 1/1 13 14 15 Description: Front Rail Qty: 1 Carton No: 1/1 13 14 15 Description: Front Qty: 1 Size: 776 x 185 x 3 mm Size: 190 x 40 x 12 mm Description: Fixed Shelf Qty: 1 Size: 668 x 208 x 12 mm Carton No: 1/1 16 17 18 Description: LH Drawer Side Qty: 1 Cize: 776 x 80 x 15 mm Size: 665 x 160 x 15 mm Size: 193 x 105 x 12 mm Size: 665 x 160 x 15 mm Carton No: 1/1 </td <td></td> <td>_</td> <td></td>		_		
Description: RH Inner Side Qty: 1				
Description: RH Inner Side Qty: 1				
Qty: 1 Qty: 1 Qty: 1 Size: 1005 x 208 x 12 mm Size: 776x 60 x 15 mm Size: 208 x 60 x 15 mm Carton No: 1/1 10 11 12 Description: RH Decor Rail Description: Back Rail Description: Front Rail Qty: 1 Qty: 2 Qty: 2 Size: 208 x 60 x 15 mm Size: 776 x 50 x 15 mm Carton No: 1/1 Carton No: 1/1 Carton No: 1/1 Carton No: 1/1 Carton No: 1/1 13 14 15 Description: Back Panel Description: Cover Rail Description: Fixed Shelf Qty: 1 Qty: 2 Qty: 1 Size: 776 x 185 x 3 mm Size: 190 x 40 x 12 mm Size: 668 x 208 x 12 mm Carton No: 1/1 Carton No: 1/1 Carton No: 1/1 Carton No: 1/1 Description: Plinth Description: Drawer Front Description: LH Drawer Side Qty: 1 Qty: 1 Size: 665 x 160 x 15 mm Size: 193 x 105 x 12 mm Carton No: 1/1 Carton No: 1/1 Carton No: 1/1 Description: Drawer Back Qty: 1 Size: 649 x 188 x 3 mm Size: 649 x 188 x 3 mm Size: 649 x 188 x 3 mm Carton No: 1	·	-	Ť	
Size: 1005 x 208 x 12 mm Size: 776x 60 x 15 mm Size: 208 x 60 x 15 mm Carton No: 1/1 10 11 12 Description: RH Decor Rail Qty: 1 Description: Back Rail Qty: 2 Description: Front Rail Qty: 2 Size: 208 x 60 x 15 mm Size: 776 x 50 x 15 mm Size: 668 x 50 x 15 mm Carton No: 1/1 Carton No: 1/1 Carton No: 1/1 Description: Back Panel Qty: 1 Description: Cover Rail Qty: 2 Description: Fixed Shelf Qty: 1 Size: 776 x 185 x 3 mm Size: 190 x 40 x 12 mm Size: 668 x 208 x 12 mm Carton No: 1/1 Carton No: 1/1 Carton No: 1/1 Description: Plinth Qty: 1 Description: Drawer Front Qty: 1 Description: LH Drawer Side Qty: 1 Qty: 1 Size: 665 x 160 x 15 mm Size: 193 x 105 x 12 mm Carton No: 1/1 Carton No: 1/1 Carton No: 1/1 Description: RH Drawer Side Qty: 1 Description: Drawer Back Qty: 1 Qty: 1 Size: 641x 104.5 x 12 mm Size: 649 x 188 x 3 mm Carton No: 1/1 Carton No: 1/1 Carton No: 1/1 Description: Flap for Carriage Qty: 2 Description: Base for Carriage Qty: 4 Description: Partition for Carriage Qty: 4	•	•		
Carton No: 1/1 Carton No: 1/1 Carton No: 1/1 10 11 12 Description: RH Decor Rail Description: Back Rail Description: Front Rail Qty: 1 Qty: 2 Size: 668 x 50 x 15 mm Carton No: 1/1 Carton No: 1/1 Carton No: 1/1 13 14 15 Description: Back Panel Description: Cover Rail Description: Fixed Shelf Qty: 1 Qty: 2 Qty: 1 Size: 776 x 185 x 3 mm Size: 190 x 40 x 12 mm Size: 668 x 208 x 12 mm Carton No: 1/1 Carton No: 1/1 Carton No: 1/1 16 17 18 Description: Plinth Description: Drawer Front Description: LH Drawer Side Qty: 1 Qty: 1 Qty: 1 Size: 776 x 80 x 15 mm Size: 665 x 160 x 15 mm Size: 193 x 105 x 12 mm Carton No: 1/1 Carton No: 1/1 Carton No: 1/1 19 20 21 Description: Brawer Back Description: Drawer Back Description: Drawer Base Qty: 1 Size: 641x 104.5 x 12 mm Size: 649 x 188 x 3 mm <td>1 -</td> <td></td> <td></td>	1 -			
Description: RH Decor Rail Qty: 2 Qty: 1 Qty: 1 Qty: 2 Qty: 1				
Description: RH Decor Rail Description: Back Rail Description: Front Rail Qty: 1 Qty: 2 Size: 776 x 50 x 15 mm Size: 668 x 50 x 15 mm Carton No: 1/1 Carton No: 1/1 Carton No: 1/1 The control of t				
Qty: 1 Qty: 2 Qty: 2 Size: 208 x 60 x 15 mm Size: 776 x 50 x 15 mm Size: 668 x 50 x 15 mm Carton No: 1/1 13 14 15 Description: Back Panel Description: Cover Rail Description: Fixed Shelf Qty: 1 Qty: 2 Qty: 1 Size: 776 x 185 x 3 mm Size: 190 x 40 x 12 mm Size: 668 x 208 x 12 mm Carton No: 1/1 Carton No: 1/1 Carton No: 1/1 16 17 18 Description: Plinth Description: Drawer Front Description: LH Drawer Side Qty: 1 Qty: 1 Size: 193 x 105 x 12 mm Carton No: 1/1 Carton No: 1/1 Carton No: 1/1 19 20 21 Description: Base Qty: 1 Size: 649 x 188 x 3 mm Carton No: 1/1 Carton No: 1/1 Carton No: 1/1 20 21 Description: Drawer Base Qty: 1 Size: 649 x 188 x 3 mm Carton No: 1/1 Carton No: 1/1 Carton No: 1/1 22 23 24 Description: Partition for Carriage Qty: 4				
Size: 208 x 60 x 15 mm Size: 776 x 50 x 15 mm Size: 668 x 50 x 15 mm Carton No: 1/1 13 14 15 Description: Back Panel Qty: 1 Description: Cover Rail Qty: 1 Description: Fixed Shelf Qty: 1 Size: 776 x 185 x 3 mm Size: 190 x 40 x 12 mm Size: 668 x 208 x 12 mm Carton No: 1/1 Carton No: 1/1 Carton No: 1/1 Description: Plinth Qty: 1 Description: Drawer Front Qty: 1 Description: LH Drawer Side Qty: 1 Size: 776 x 80 x 15 mm Size: 665 x 160 x 15 mm Size: 193 x 105 x 12 mm Carton No: 1/1 Carton No: 1/1 Carton No: 1/1 Description: RH Drawer Side Qty: 1 Description: Drawer Back Qty: 1 Description: Drawer Back Qty: 1 Size: 193 x 105 x 12 mm Size: 641x 104.5 x 12 mm Size: 649 x 188 x 3 mm Carton No: 1/1 Carton No: 1/1 Carton No: 1/1 22 23 24 Description: Flap for Carriage Qty: 2 Description: Base for Carriage Qty: 4 Description: Partition for Carriage Qty: 4 Size: 659 x 85 x 12 mm Size: 659 x 135 x 12 mm Size: 659 x 135 x 12 mm	<u> </u>	•	•	
Carton No: 1/1 Carton No: 1/1 Carton No: 1/1 Carton No: 1/1 13 14 15 Description: Back Panel Description: Cover Rail Description: Fixed Shelf Qty: 1 Qty: 1 Size: 190 x 40 x 12 mm Size: 668 x 208 x 12 mm Carton No: 1/1 Carton No: 1/1 Carton No: 1/1 Carton No: 1/1 Description: Plinth Description: Drawer Front Description: LH Drawer Side Qty: 1 Qty: 1 Size: 655 x 160 x 15 mm Size: 193 x 105 x 12 mm Carton No: 1/1 Carton No: 1/1 Carton No: 1/1 Carton No: 1/1 Description: Drawer Back Description: Drawer Base Qty: 1 Qty: 1 Qty: 1 Qty: 1 Size: 193 x 105 x 12 mm Description: Drawer Back Qty: 1 Size: 649 x 188 x 3 mm Carton No: 1/1 Carton No: 1/1 22 23 24 Description: Flap for Carriage Description: Base for Carriage Description: Partition for Carriage Qty: 2 Size: 659 x 85 x 12 mm Size: 659 x 135 x 12 mm		1		
Description: Back Panel Qty: 1 Size: 776 x 185 x 3 mm Carton No: 1/1 Description: Drawer Front Qty: 1 Size: 776 x 80 x 15 mm Carton No: 1/1 Description: Drawer Front Qty: 1 Size: 776 x 80 x 15 mm Carton No: 1/1 Description: Drawer Front Qty: 1 Size: 655 x 160 x 15 mm Carton No: 1/1 Description: RH Drawer Side Qty: 1 Size: 641x 104.5 x 12 mm Carton No: 1/1 Description: Planth Qty: 1 Size: 649 x 188 x 3 mm Carton No: 1/1 Description: Drawer Back Qty: 1 Size: 649 x 188 x 3 mm Carton No: 1/1 Description: Flap for Carriage Qty: 2 Size: 663 x 363 x 15 mm Size: 659 x 85 x 12 mm Size: 659 x 135 x 12 mm				
Description: Back Panel Description: Cover Rail Description: Fixed Shelf Qty: 1 Size: 190 x 40 x 12 mm Size: 668 x 208 x 12 mm Carton No: 1/1 Carton No: 1/1 Carton No: 1/1 Description: Plinth Description: Drawer Front Qty: 1 Description: LH Drawer Side Qty: 1 Size: 776 x 80 x 15 mm Size: 665 x 160 x 15 mm Size: 193 x 105 x 12 mm Carton No: 1/1 Carton No: 1/1 Carton No: 1/1 Description: RH Drawer Side Qty: 1 Description: Drawer Back Qty: 1 Description: Drawer Back Qty: 1 Size: 193 x 105 x 12 mm Size: 641x 104.5 x 12 mm Description: Drawer Base Qty: 1 Carton No: 1/1 Carton No: 1/1 Carton No: 1/1 22 23 24 Description: Flap for Carriage Qty: 2 Description: Base for Carriage Qty: 4 Description: Partition for Carriage Qty: 4 Size: 663 x 363 x 15 mm Size: 659 x 85 x 12 mm Size: 659 x 135 x 12 mm				
Qty: 1 Qty: 2 Qty: 1 Size: 776 x 185 x 3 mm Size: 190 x 40 x 12 mm Size: 668 x 208 x 12 mm Carton No: 1/1 Carton No: 1/1 Carton No: 1/1 16 17 18 Description: Plinth Description: Drawer Front Qty: 1 Description: LH Drawer Side Qty: 1 Qty: 1 Size: 665 x 160 x 15 mm Size: 193 x 105 x 12 mm Carton No: 1/1 Carton No: 1/1 Carton No: 1/1 Description: RH Drawer Side Qty: 1 Description: Drawer Back Qty: 1 Description: Drawer Back Qty: 1 Size: 193 x 105 x 12 mm Size: 641x 104.5 x 12 mm Size: 649 x 188 x 3 mm Carton No: 1/1 Carton No: 1/1 Carton No: 1/1 22 23 24 Description: Flap for Carriage Qty: 2 Description: Base for Carriage Qty: 4 Size: 663 x 363 x 15 mm Size: 659 x 85 x 12 mm Size: 659 x 135 x 12 mm				
Size: 776 x 185 x 3 mm Size: 190 x 40 x 12 mm Size: 668 x 208 x 12 mm Carton No: 1/1 Carton No: 1/1 Carton No: 1/1 16 17 18 Description: Plinth Description: Drawer Front Description: LH Drawer Side Qty: 1 Qty: 1 Size: 193 x 105 x 12 mm Carton No: 1/1 Carton No: 1/1 Carton No: 1/1 19 20 21 Description: RH Drawer Side Qty: 1 Description: Drawer Back Qty: 1 Qty: 1 Size: 641x 104.5 x 12 mm Size: 649 x 188 x 3 mm Carton No: 1/1 Carton No: 1/1 Carton No: 1/1 Carton No: 1/1 22 23 24 Description: Flap for Carriage Description: Base for Carriage Description: Partition for Carriage Qty: 2 Qty: 4 Size: 659 x 85 x 12 mm Size: 659 x 135 x 12 mm		•	· ·	
Carton No: 1/1 Carton No: 1/1 Carton No: 1/1 16 17 18 Description: Plinth Qty: 1 Description: Drawer Front Qty: 1 Description: LH Drawer Side Qty: 1 Size: 776 x 80 x 15 mm Size: 665 x 160 x 15 mm Size: 193 x 105 x 12 mm Carton No: 1/1 Carton No: 1/1 Carton No: 1/1 19 20 21 Description: RH Drawer Side Qty: 1 Description: Drawer Back Qty: 1 Description: Drawer Base Qty: 1 Size: 193 x 105 x 12 mm Size: 641x 104.5 x 12 mm Size: 649 x 188 x 3 mm Carton No: 1/1 Carton No: 1/1 Carton No: 1/1 22 23 24 Description: Flap for Carriage Qty: 2 Description: Base for Carriage Qty: 4 Description: Partition for Carriage Qty: 4 Size: 663 x 363 x 15 mm Size: 659 x 85 x 12 mm Size: 659 x 135 x 12 mm	_	1		
16 17 18 Description: Plinth Description: Drawer Front Description: LH Drawer Side Qty: 1 Qty: 1 Size: 193 x 105 x 12 mm Carton No: 1/1 Carton No: 1/1 Carton No: 1/1 19 20 21 Description: RH Drawer Side Description: Drawer Back Description: Drawer Base Qty: 1 Qty: 1 Size: 641x 104.5 x 12 mm Carton No: 1/1 Size: 649 x 188 x 3 mm Carton No: 1/1 Carton No: 1/1 Carton No: 1/1 22 23 24 Description: Flap for Carriage Description: Base for Carriage Description: Partition for Carriage Qty: 2 Qty: 4 Size: 663 x 363 x 15 mm Size: 659 x 85 x 12 mm Size: 659 x 135 x 12 mm				
Description: Plinth Description: Drawer Front Description: LH Drawer Side Qty: 1 Qty: 1 Qty: 1 Size: 776 x 80 x 15 mm Size: 665 x 160 x 15 mm Size: 193 x 105 x 12 mm Carton No: 1/1 Carton No: 1/1 Carton No: 1/1 19 20 21 Description: RH Drawer Side Qty: 1 Description: Drawer Back Qty: 1 Description: Drawer Back Qty: 1 Size: 193 x 105 x 12 mm Size: 641x 104.5 x 12 mm Size: 649 x 188 x 3 mm Carton No: 1/1 Carton No: 1/1 Carton No: 1/1 22 23 24 Description: Flap for Carriage Qty: 2 Description: Base for Carriage Qty: 4 Description: Partition for Carriage Qty: 4 Size: 663 x 363 x 15 mm Size: 659 x 85 x 12 mm Size: 659 x 135 x 12 mm				
Qty: 1 Qty: 1 Qty: 1 Size: 776 x 80 x 15 mm Size: 665 x 160 x 15 mm Size: 193 x 105 x 12 mm Carton No: 1/1 Carton No: 1/1 Carton No: 1/1 19 20 21 Description: RH Drawer Side Qty: 1 Description: Drawer Back Qty: 1 Description: Drawer Base Qty: 1 Size: 193 x 105 x 12 mm Size: 641x 104.5 x 12 mm Size: 649 x 188 x 3 mm Carton No: 1/1 Carton No: 1/1 Carton No: 1/1 22 23 24 Description: Flap for Carriage Qty: 2 Description: Base for Carriage Qty: 4 Description: Partition for Carriage Qty: 4 Size: 663 x 363 x 15 mm Size: 659 x 85 x 12 mm Size: 659 x 135 x 12 mm				
Size: 776 x 80 x 15 mm Size: 665 x 160 x 15 mm Size: 193 x 105 x 12 mm Carton No: 1/1 Carton No: 1/1 Carton No: 1/1 19 20 21 Description: RH Drawer Side Qty: 1 Description: Drawer Back Qty: 1 Description: Drawer Base Qty: 1 Size: 193 x 105 x 12 mm Size: 641x 104.5 x 12 mm Size: 649 x 188 x 3 mm Carton No: 1/1 Carton No: 1/1 Carton No: 1/1 22 23 24 Description: Flap for Carriage Qty: 2 Description: Base for Carriage Qty: 4 Size: 663 x 363 x 15 mm Size: 659 x 85 x 12 mm Size: 659 x 135 x 12 mm	· ·	•	'	
Carton No: 1/1 Carton No: 1/1 Carton No: 1/1 19 20 21 Description: RH Drawer Side Qty: 1 Description: Drawer Back Qty: 1 Description: Drawer Base Qty: 1 Size: 193 x 105 x 12 mm Size: 641x 104.5 x 12 mm Size: 649 x 188 x 3 mm Carton No: 1/1 Carton No: 1/1 Carton No: 1/1 22 23 24 Description: Flap for Carriage Qty: 2 Description: Base for Carriage Qty: 4 Size: 663 x 363 x 15 mm Size: 659 x 85 x 12 mm Size: 659 x 135 x 12 mm		1		
19 20 21 Description: RH Drawer Side Qty: 1 Description: Drawer Back Qty: 1 Description: Drawer Back Qty: 1 Size: 193 x 105 x 12 mm Size: 641x 104.5 x 12 mm Size: 649 x 188 x 3 mm Carton No: 1/1 Carton No: 1/1 Carton No: 1/1 22 23 24 Description: Flap for Carriage Qty: 2 Description: Base for Carriage Qty: 4 Description: Partition for Carriage Qty: 4 Size: 663 x 363 x 15 mm Size: 659 x 85 x 12 mm Size: 659 x 135 x 12 mm				
Description: RH Drawer Side Qty: 1 Size: 193 x 105 x 12 mm Carton No: 1/1 Sescription: Drawer Back Qty: 1 Size: 641x 104.5 x 12 mm Carton No: 1/1 Description: Base for Carriage Qty: 2 Size: 663 x 363 x 15 mm Description: Drawer Base Qty: 1 Size: 641x 104.5 x 12 mm Size: 649 x 188 x 3 mm Carton No: 1/1 Carton No: 1/1 Description: Base for Carriage Qty: 2 Size: 659 x 85 x 12 mm Size: 659 x 135 x 12 mm				
Qty: 1 Qty: 1 Qty: 1 Size: 193 x 105 x 12 mm Size: 641x 104.5 x 12 mm Size: 649 x 188 x 3 mm Carton No: 1/1 Carton No: 1/1 Carton No: 1/1 22 23 24 Description: Flap for Carriage Qty: 2 Description: Base for Carriage Qty: 4 Description: Partition for Carriage Qty: 4 Size: 663 x 363 x 15 mm Size: 659 x 85 x 12 mm Size: 659 x 135 x 12 mm				
Size: 193 x 105 x 12 mm Size: 641x 104.5 x 12 mm Size: 649 x 188 x 3 mm Carton No: 1/1 Carton No: 1/1 Carton No: 1/1 22 23 24 Description: Flap for Carriage Qty: 2 Description: Base for Carriage Qty: 4 Description: Partition for Carriage Qty: 4 Size: 663 x 363 x 15 mm Size: 659 x 85 x 12 mm Size: 659 x 135 x 12 mm	•	•	•	
Carton No: 1/1 States of the cartiage of the	<u> </u>			
22 23 24 Description: Flap for Carriage Qty: 2 Qty: 2 Qty: 4 Size: 663 x 363 x 15 mm Size: 659 x 85 x 12 mm 24 Description: Base for Carriage Qty: 4 Size: 659 x 85 x 12 mm Size: 659 x 135 x 12 mm			Carton No: 1/1	
Description: Flap for Carriage Qty: 2 Size: 663 x 363 x 15 mm Description: Base for Carriage Qty: 2 Qty: 4 Size: 659 x 85 x 12 mm Description: Partition for Carriage Qty: 4 Size: 659 x 85 x 12 mm			24	
Qty: 2 Qty: 4 Size: 663 x 363 x 15 mm Size: 659 x 85 x 12 mm Qty: 4 Size: 659 x 135 x 12 mm				
Size: 663 x 363 x 15 mm Size: 659 x 85 x 12 mm Size: 659 x 135 x 12 mm	· · · · · · · · · · · · · · · · · · ·		•	
	1	1	1 -	
Carton No: 1/1 Carton No: 1/1 Carton No: 1/1	Carton No. 1/1	Carton No: 1/1	Carton No: 1/1	

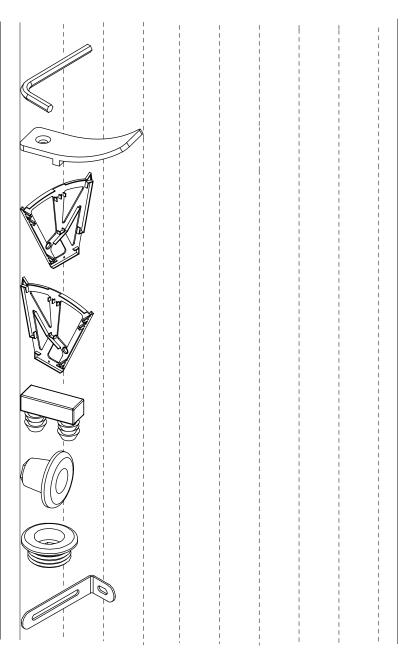
Fittings (to scale)

Code	ltem	Quantity
А	Long Cam Bolt (38mm overall)	18
В	Large Cam Lock	18
С	Dowel (8x30mm)	8
D	Short Cam Bolt (25mm overall)	4
E	Small Cam Lock	4
F	Connection Bolt (M6x25mm)	4
G	Screw for Fitting Drawer Stop (N) and Back Panel (3x12mm)	8
Н	Screw for Fitting Swivel to Flap (3.5x16mm)	24
J	Screw for Fitting Pivot Pin (S) (4x14mm)	4
К	Carcass Assembly Screws (4 x35mm)	28
L	Screw for Fixing Anti-tilt Metal Bracket to underside of fixed shelf (4x12mm)	1
V	Screw for Fitting Plinth to Front Upright (4 x28mm)	2

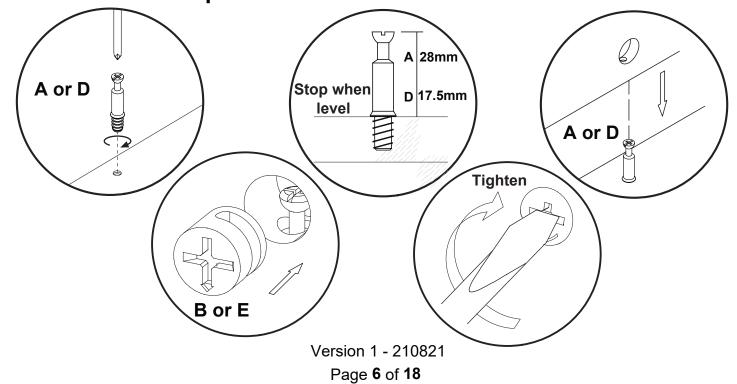


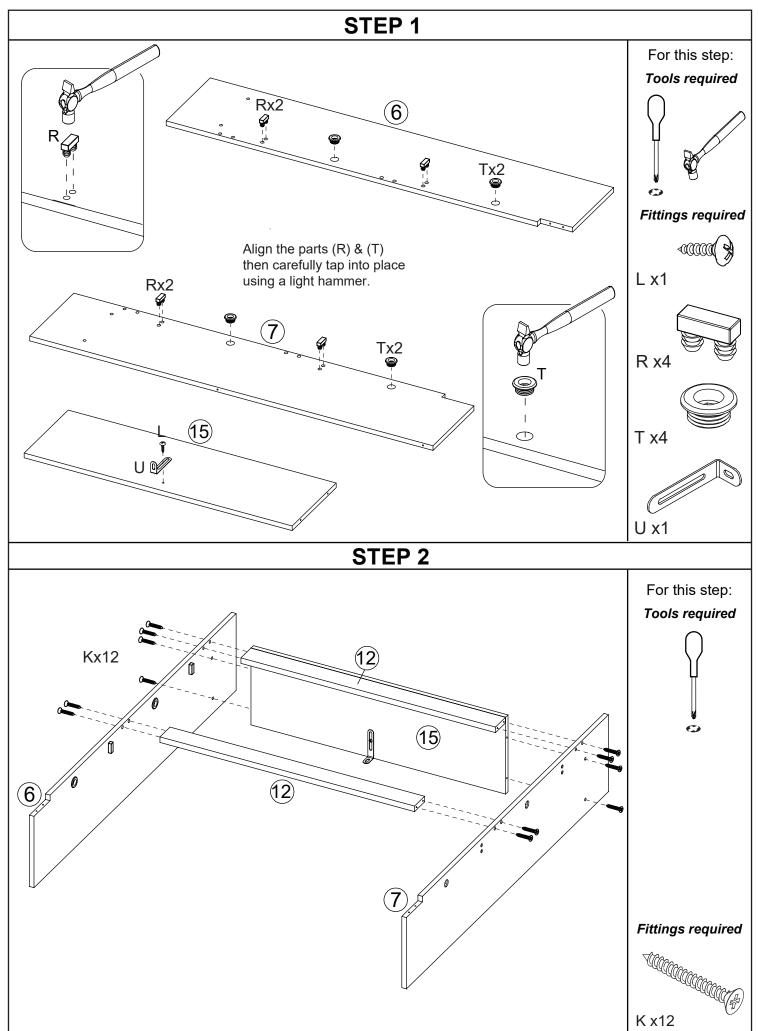
Fittings (not to scale)

Code	Item	Quantity
М	Allen Key (4mm)	1
N	Drawer Stop	2
Р	Shoe Carriage Swivel - Left Hand	2
Q	Shoe Carriage Swivel - Right Hand	2
R	Shoe Carriage Stop	4
S	Shoe Carriage Swivel Pivot Pin	4
Т	Swivel Pivot Bush for Fitting to Side Panel	4
U	Metal Anti-tilt Bracket for Fixing Cabinet to the Wall	1

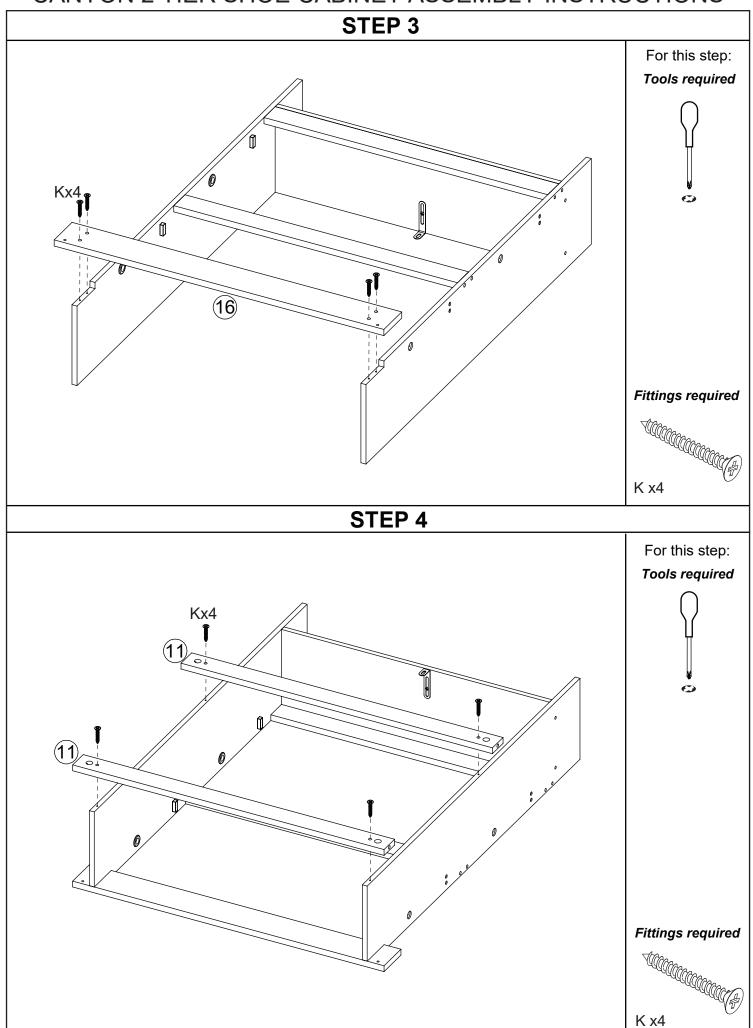


General Hints & Tips

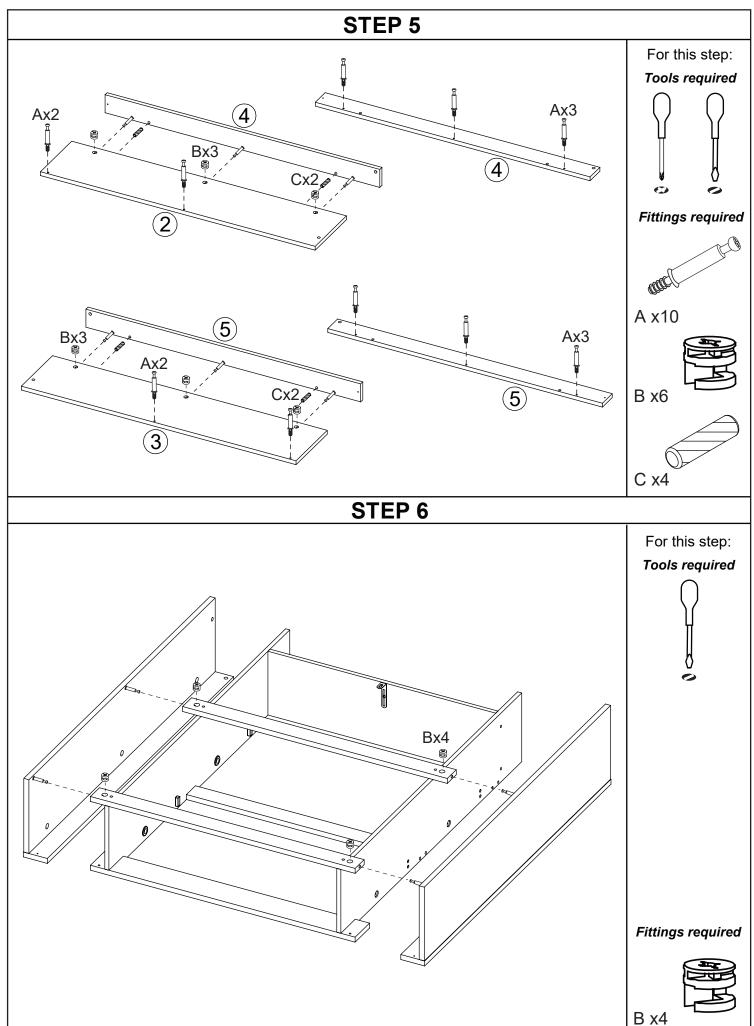




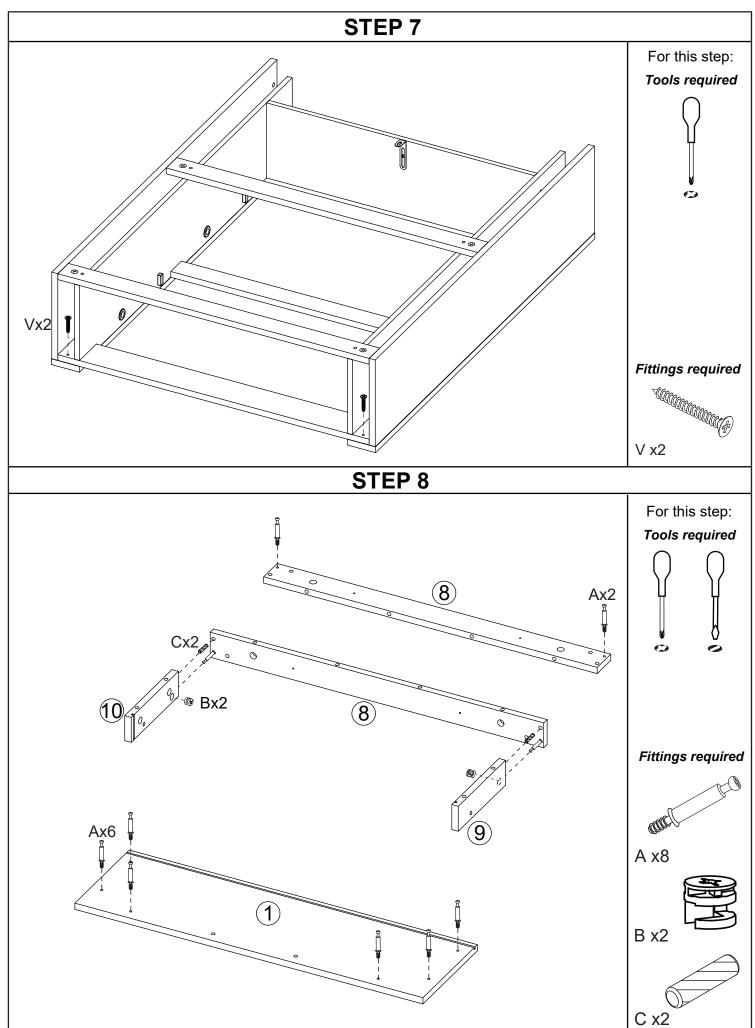
Version 1 - 210821 Page **7** of **18**



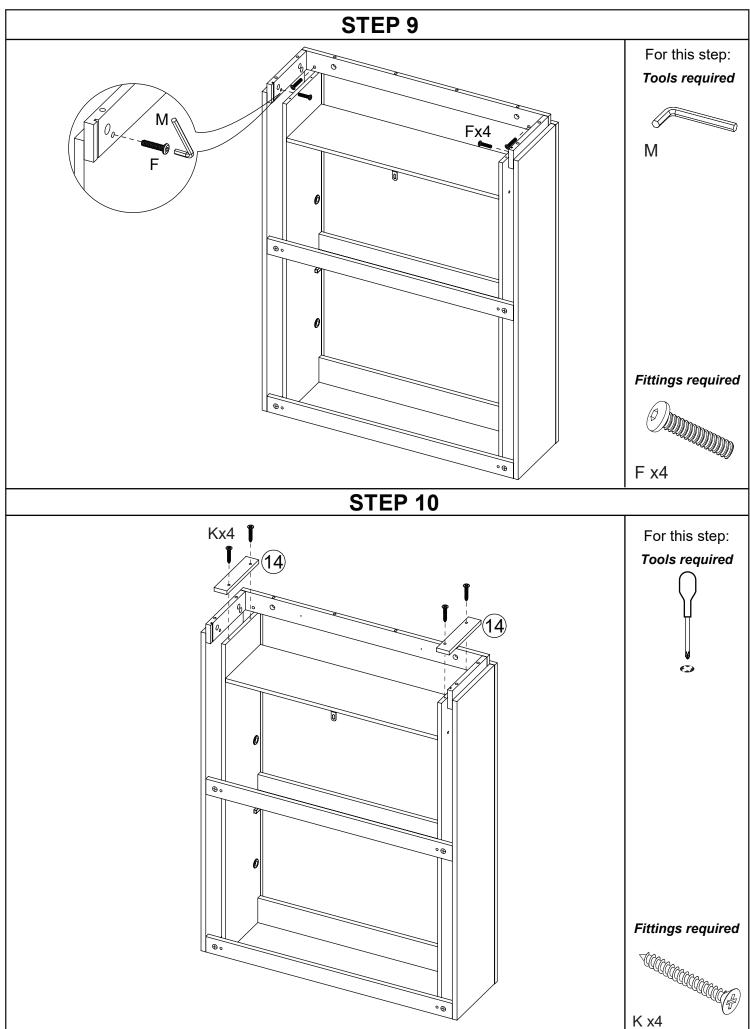
Version 1 - 210821 Page **8** of **18**



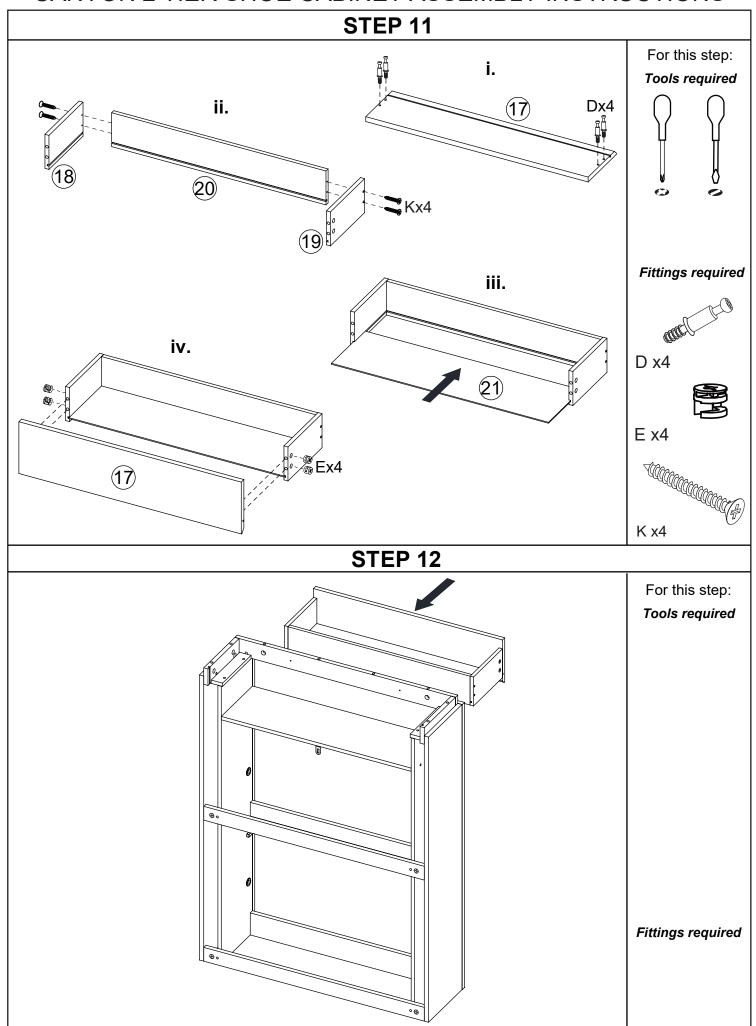
Version 1 - 210821 Page **9** of **18**



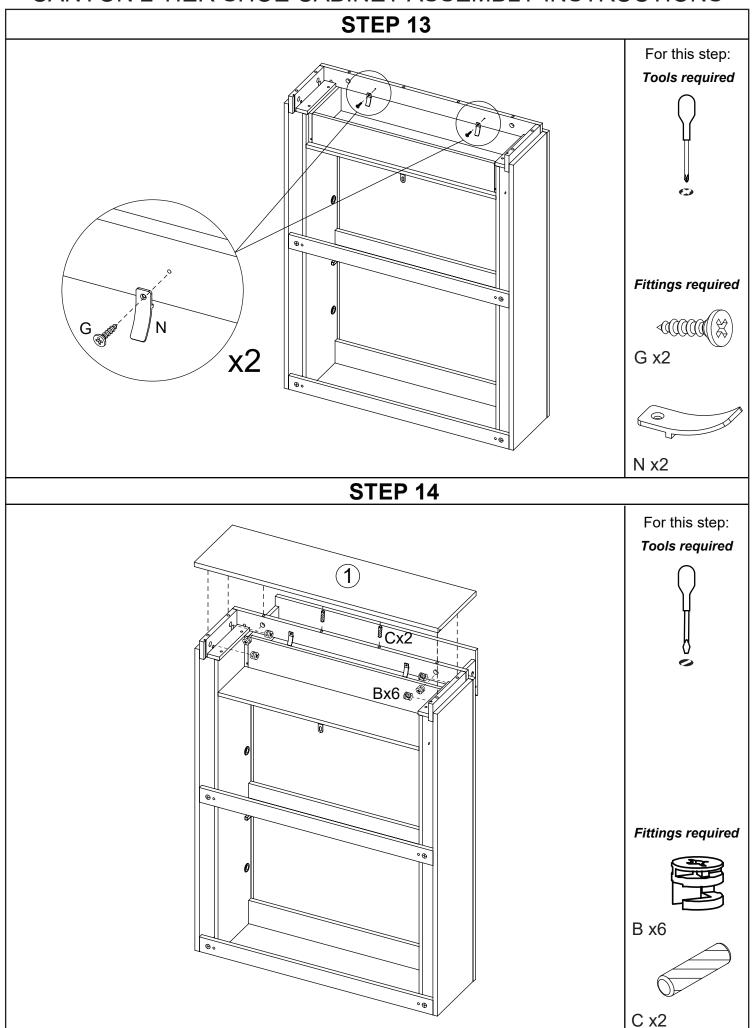
Version 1 - 210821 Page **10** of **18**



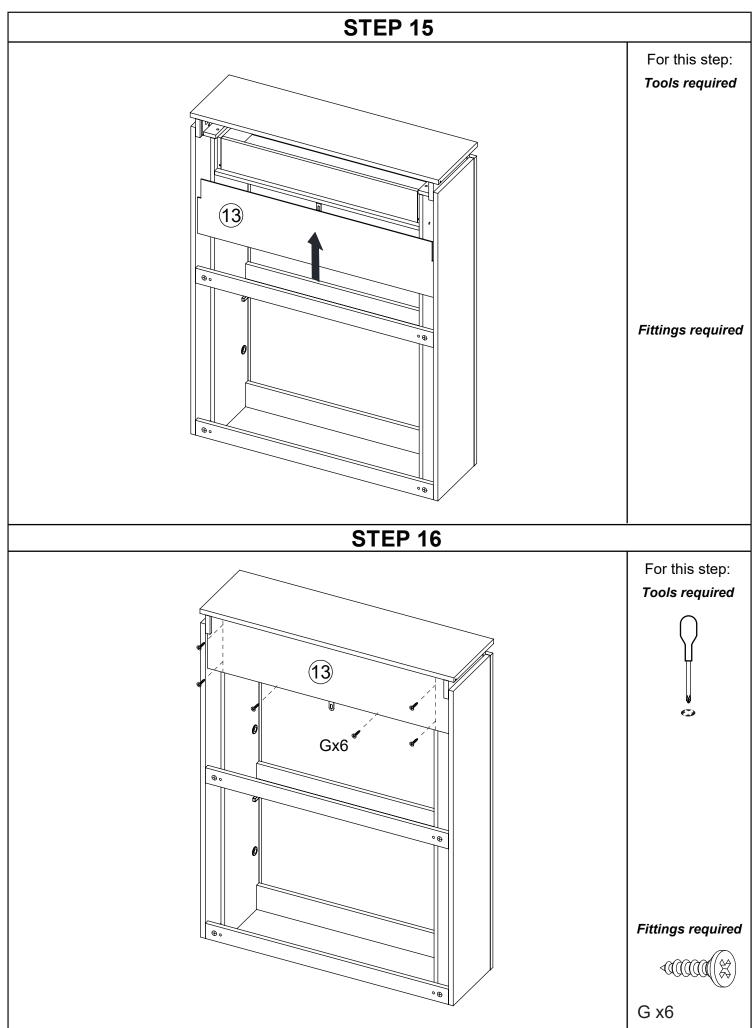
Version 1 - 210821 Page **11** of **18**



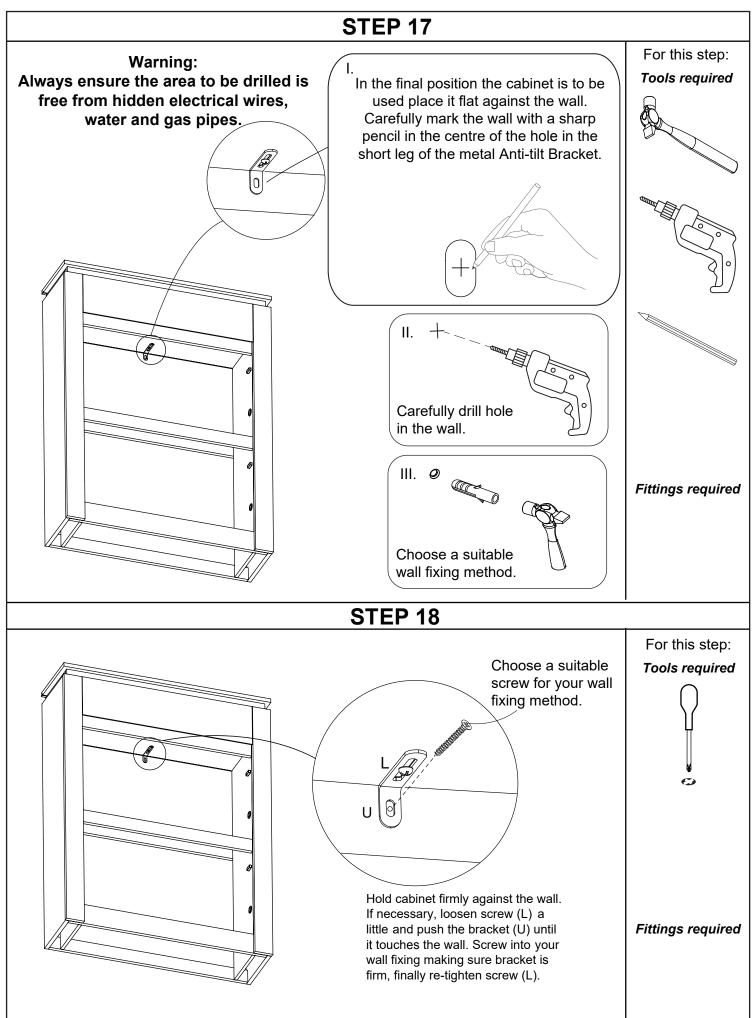
Version 1 - 210821 Page **12** of **18**

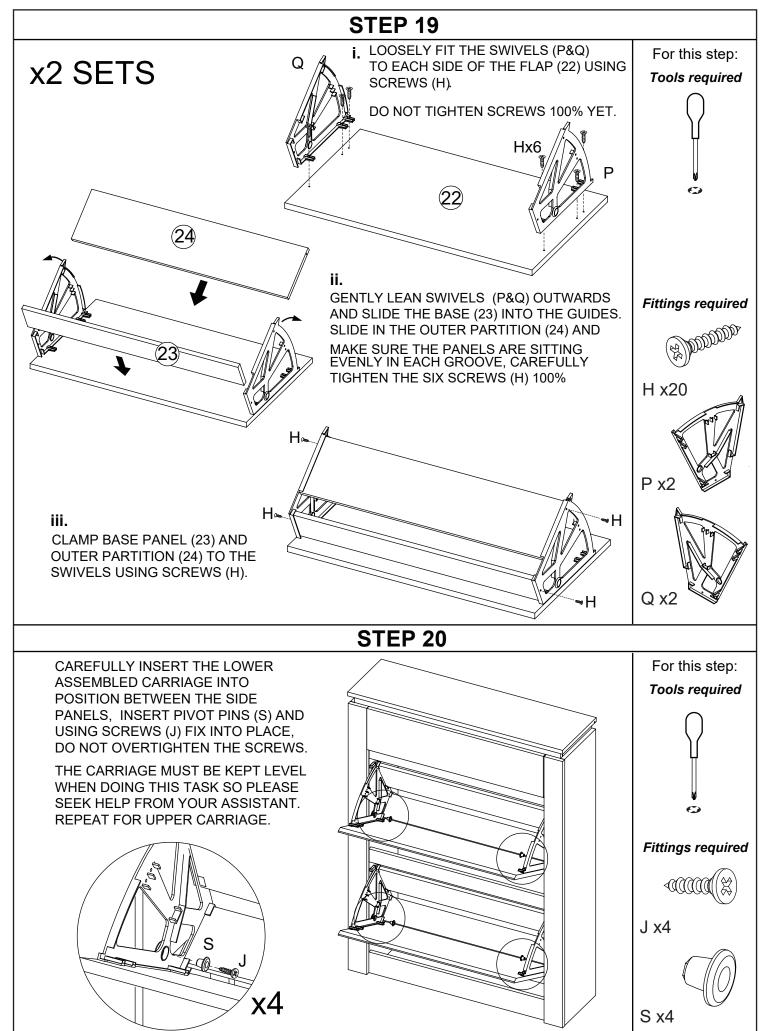


Version 1 - 210821 Page **13** of **18**

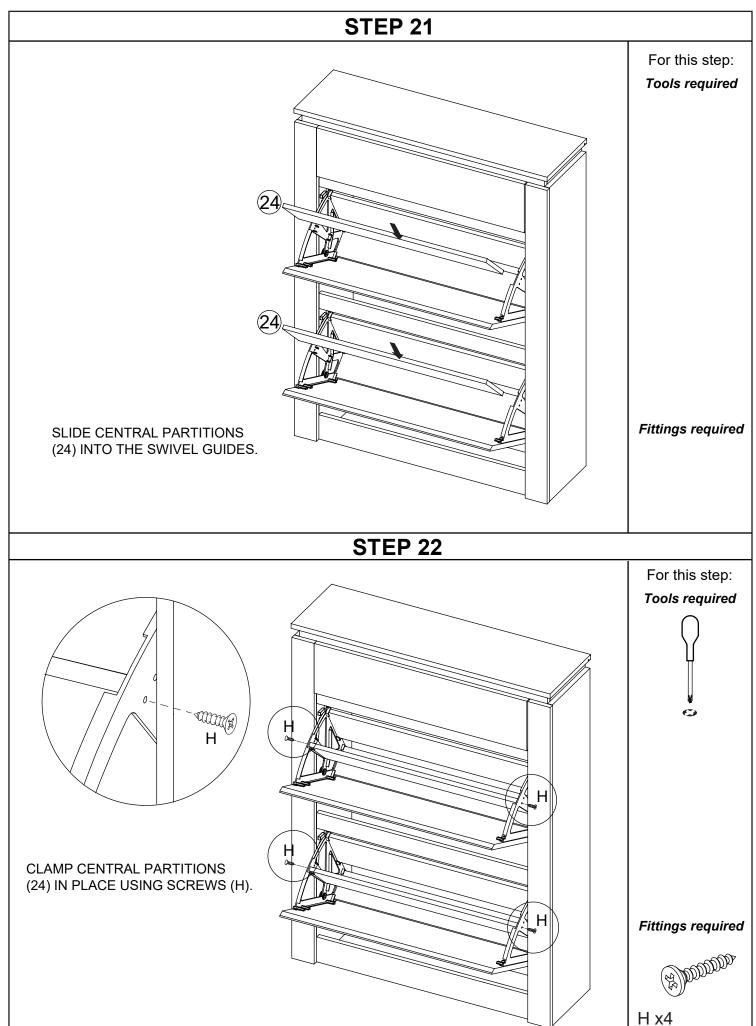


Version 1 - 210821 Page **14** of **18**





Version 1 - 210821 Page **16** of **18**




Version 1 - 210821 Page **17** of **18**

Assembly Completed

Your Canyon Shoe Cabinet is now completely assembled.

Periodically check to ensure that the components are in their proper position, free from damage.

Also, make sure the connectors are tight and secure.



Keep instructions for future reference

