PORTLAND KITCHEN ISLAND ASSEMBLY INSTRUCTIONS

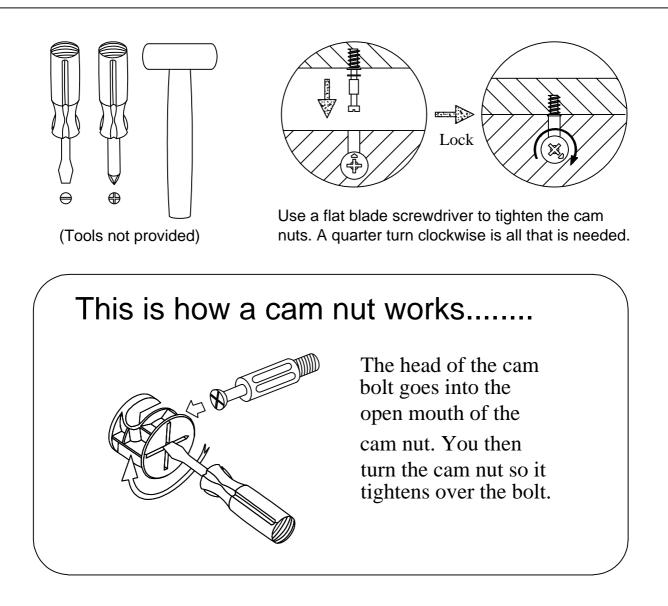


IMPORTANT PLEASE READ BEFORE YOU CONTINUE FURTHER

WARNING AND INSTRUCTIONS

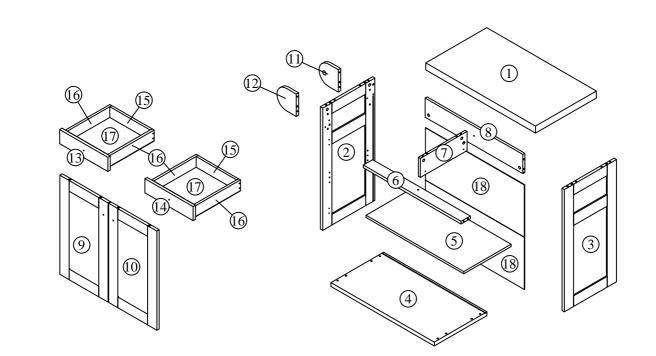
GENERIC

- IMPORTANT: RETAIN THESE INSTRUCTIONS FOR FUTURE REFERENCE.
- DUE TO THE SIZE OF THIS PRODUCT WE RECOMMEND THAT IT IS ASSEMBLED IN THE ROOM INTENDED FOR USE.
- WHEN YOU ARE READY TO START, MAKE SURE THAT YOU HAVE THE RIGHT TOOLS, PLENTY OF SPACE AND A CLEAN, DRY AREA FOR ASSEMBLY.
- UNWRAP ALL PACKAGING MATERIALS AND PLACE THE COMPONENTS ON TOP OF THE CARTON BOX OR ON A CLEAN FLOOR TO PREVENT IT FROM SCRATCHING.
- CHECK THE PACK AND MAKE SURE YOU HAVE ALL THE PARTS LISTED.
- ENSURE THAT THIS PRODUCT IS FULLY ASSEMBLED AS ILLUSTRATED BEFORE USE.
- TOOLS NOT INCLUDED.
- CHECK ALL SCREWS OR BOLTS ARE TIGHTENED AND INSPECT REGULARLY.
- THIS PRODUCT SHOULD ONLY BE USED ON FIRM LEVEL GROUND.
- KEEP SMALL PART OUT OF REACH OF CHILDREN.
- MAKE SURE THE LEGS REMAIN IN CONTACT WITH THE GROUND.
- DO NOT USE POWER TOOLS TO CONSTRUCT THIS PRODUCT.
- DO NOT TIGHTENED SCREWS UNTIL FULLY ASSEMBLED.
- DO NOT OVER TIGHTENED SCREWS OR BOLTS.
- DO NOT USE THIS PRODUCT IF PARTS ARE MISSING, DAMAGE OR WORN.
- DO NOT SIT AND STAND ON THE PRODUCT.
- TO CLEAN WIPE WITH A SPONGE AND WARM SOAPY WATER. DO NOT USE SOLVENT BASED CLEANERS OR DETERGENTS AS THEY CAN BLEACH OR DAMAGE THE PRODUCT.
- NEVER USE SCOURERS, ABRASIVES OR CHEMICAL CLEANERS.



TWO PERSONS REQUIRED TO ASSEMBLE THIS PRODUCT

- 1. Please check that you have all the parts listed before you start assembling. If you do find that something is missing, do not continue assembly. Please contact your supplier immediately.
- 2. Lay out all of the components on a soft surface as if you were preparing to do a jigsaw puzzle.
- 3. Separate and identify each component from the hardware pack and rest each one in its proper location before fastening.



PARTS LIST

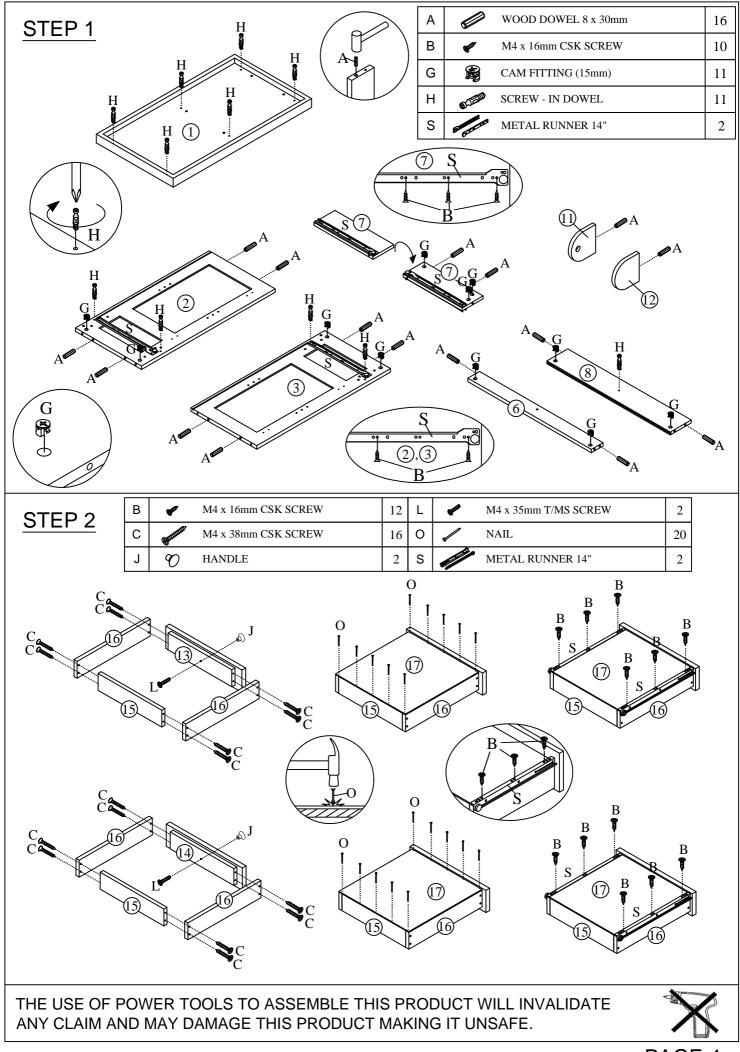
NO			PARTS			QTY
1	828	x	460	x	46	1 pc
2	800	x	394	x	18	1 pc
3	800	x	394	x	18	1 pc
4	780	x	398	x	25	1 pc
5	738	x	358	x	15	1 pc
6	738	x	70	x	18	1 pc
7	353	x	125	x	15	1 pc
8	738	x	125	x	15	1 pc
9	649	x	364	x	18	1 pc
10	649	x	364	x	18	1 pc
11	146	x	146	x	18	1 pc
12	146	x	146	x	18	1 pc
13	364	x	92	x	18	1 pc
14	364	x	92	x	18	1 pc
15	305	x	70	x	15	2 pcs
16	350	x	70	x	15	4 pcs
17	334	x	350	x	3	2 pcs
18	747	x	341	x	3	2 pcs

HARDWARE LIST

NO.		DESCRIPTION	QTY
Α		WOOD DOWEL 8 x 30mm	16
В	-	M4 x 16mm CSK SCREW	60
С	() and a state of the state of	M4 x 38mm CSK SCREW	16
D	Onumer.	M6 x 50mm JCBCW SCREW	5
E	O THINK	M6 x 60mm JCBCW SCREW	4
F		ALLEN KEY M6	1
G		CAM FITTING (15mm)	11
н	aliente	SCREW - IN DOWEL	11
Ι	θ	MINI FIX - CAP	11
J	Ø	HANDLE 702-25	4
к	Second	M4 x 22mm T/MS SCREW	2
L	Second	M4 x 35mm T/MS SCREW	2
М	ත	METAL SHELF SUPPORT	4
Ν	}₽ ₽	HINGES 7/8	4
0		NAIL	20
Р	J.	HANGER V93-S	3
Q	S	NYLON CASTOR 50MM(W/O STOPPER)	2
R		NYLON CASTOR 50MM(WITH STOPPER)	2
S	Contraction of the second	METAL RUNNER 14"	2
Т		H-LINING (736MM)	1
υ		CHROME PIPE Ø25 - 319MM	1

THE USE OF POWER TOOLS TO ASSEMBLE THIS PRODUCT WILL INVALIDATE ANY CLAIM AND MAY DAMAGE THIS PRODUCT MAKING IT UNSAFE.





PAGE 4

