AMELIA 5' PLUS BED ASSEMBLY INSTRUCTIONS

PLEASE READ BEFORE YOU CONTINUE FURTHER

THE PRODUCT YOU HAVE PURCHASED WILL GIVE YOU MANY YEARS OF SERVICE IF YOU FOLLOW THE GUIDELINES FOR ITS SAFE ASSEMBLY AND PERIODIC MAINTENANCE AND CLEANING.

ASSEMBLE ON A SOFT CLEAN SURFACE.

DO NOT USE ANY TOOLS OTHER THAN THOSE SHOWN.

ANY SPANNERS OR ALLEN KEYS REQUIRED ARE INCLUDED WITH THE FITTINGS KIT.

DO NOT FOR ANY REASON USE A POWER TOOL TO ASSEMBLE THIS PRODUCT . ITS USE WILL INVALIDATE ANY CLAIM YOU MAY HAVE AND COULD MAKE THIS PRODUCT UNSAFE.

DEPENDING ON THE AMOUNT OF USE THIS PRODUCT RECEIVES IT MAY BE NECESSARY TO TIGHTEN UP THE FIXINGS FROM TIME TO TIME. THIS IS COMPLETELY NORMAL FOR ANY FLAT PACK FURNITURE.

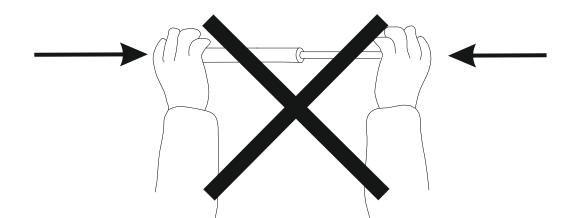
FOR CLEANING YOU MAY USE A DAMP CLOTH(NOT WET). DO NOT USE POLISH, DETERGENT OR CHEMICAL CLEANERS.

THIS PRODUCT MAY STAIN OR MARK IF ALLOWED TO COME INTO CONTACT WITH WET OR DAMP OBJECTS AS MATERIALS USED HAVE NOT BEEN SCOTCH GUARDED.

THE SURFACE OF THIS ITEM IS NOT HEAT RESISTANT, ALWAYS USE A PLACE MAT UNDER **HOT** OR COLD ITEMS. PREVENT MARKING

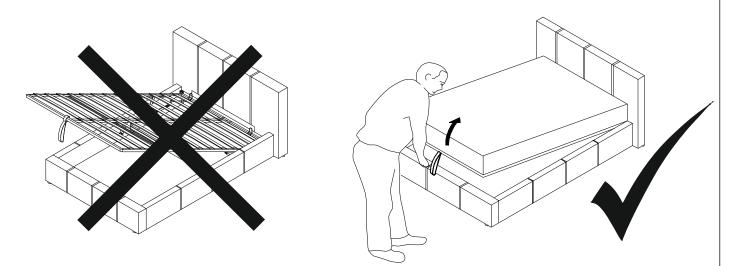
Important information!

The gas lifts used in the construction of this product are extremely strong and cannot be operated by hand when not fitted to the ottoman hinges. All gas lifts are tested in the factory for correct pressure and operation before use.



You must ensure the MATTRESS is on the bed frame before lifting the mechanism.





Initially it might appear that the gas lifts are very sti ffwhen opening and closing the ottoman frame, THIS IS NORMAL.

After operating the ottoman a few times, the movement of the gas lifts and the opening and closing of the ottoman will become easier.

1 PC

1 PC

1 PC

1 PC

28 PCS

1 PC

2 PCS

2 PCS

2 PCS

2 PCS

1 PC

1 PC

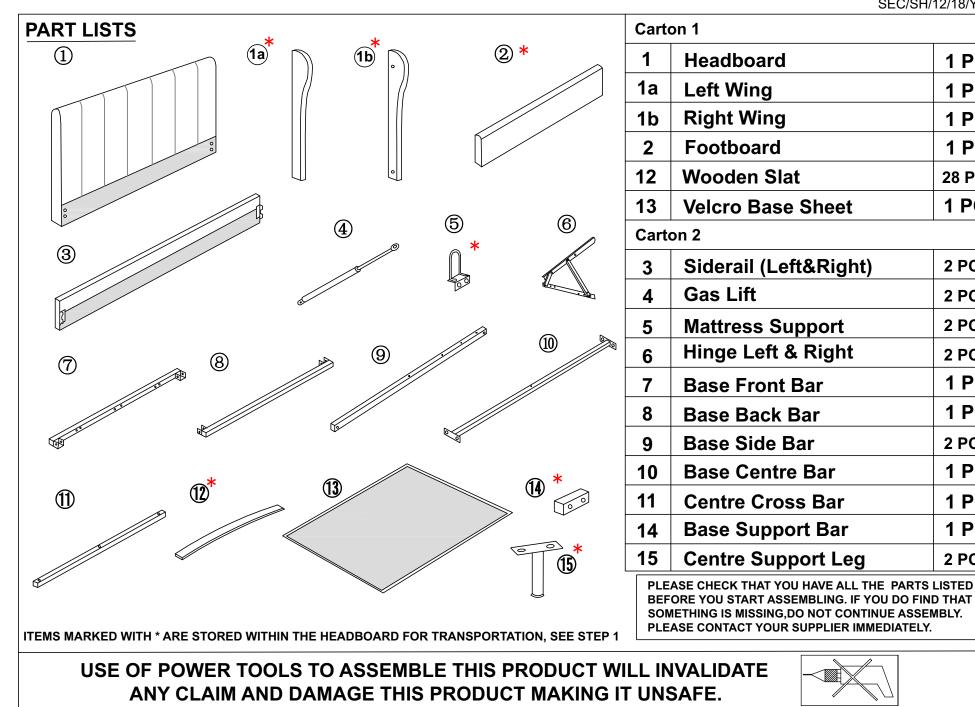
2 PCS

1 PC

1 PC

1 PC

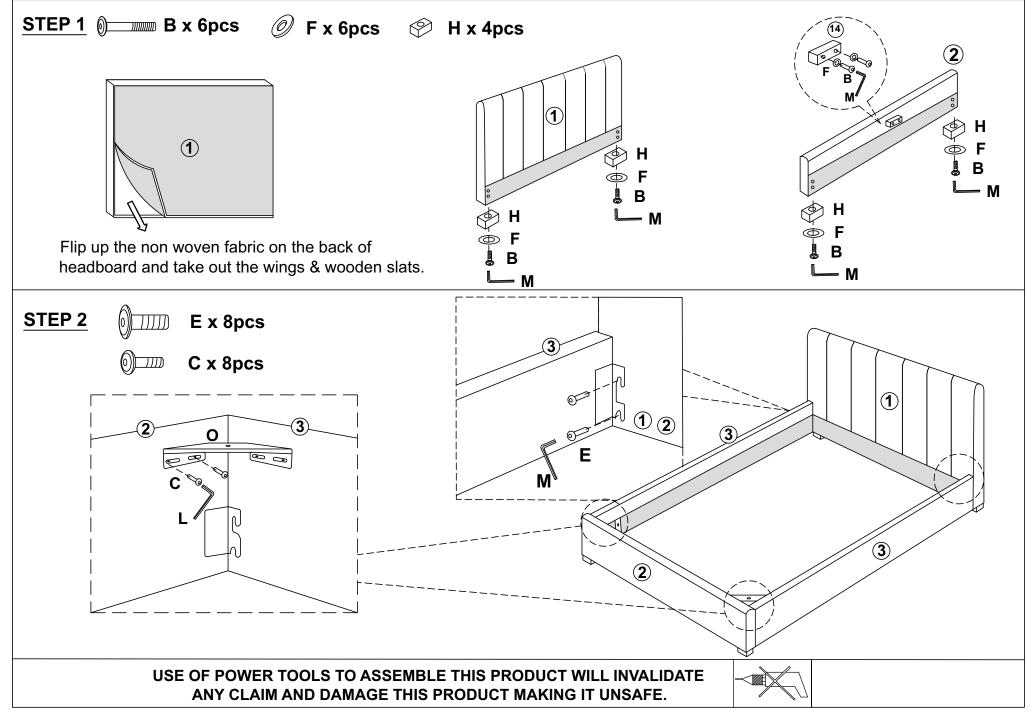
2 PCS



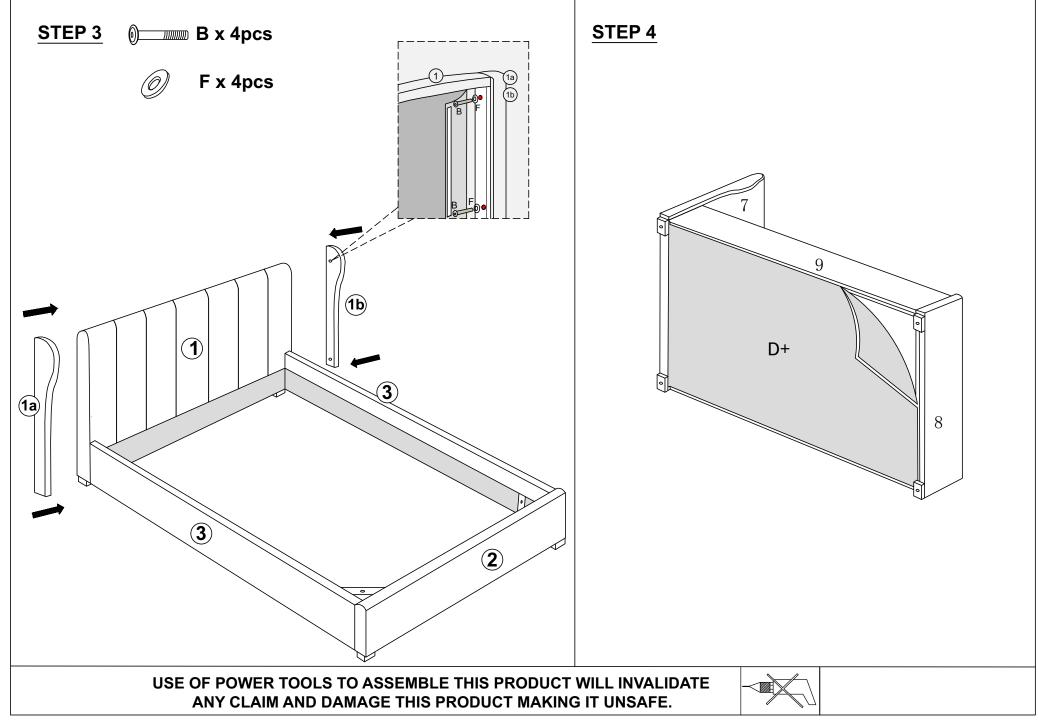
HAF	RDWARE LIST	(LOCATED WITHIN CARTON 1)					
A		5/16 x 60mm Bolt	3 pcs	J		Plastic Centre Cap	14 pcs
В	0	5/16 x 45mm Bolt	18 pcs	ĸ		Plastic End Cap	28 pcs
С	() <u>,</u> ,,,,,,,,,,,,,,,,,,,,,,,,,,,,,,,,,,,	1/4 x 15mm Bolt	16 pcs	L		M6 Allen Key	1 pc
D	0	1/4 x 20mm Bolt	14 pcs	М		M8 Allen Key	1 pc
E		5/16 x 25mm Bolt	8 pcs	N	Z	Spanner	1 рс
F	Ø	M8 Washer	36 pcs	ο		Corner Bracket	2 pcs
G		Nut	15 pcs	Р		100 x 25mm EVA Pad	4 pcs
н	\bigcirc	Adjustable Feet	4 pcs	PLEASE CHECK THAT YOU HAVE ALL THE PARTS LISTED BEFORE YOU START ASSEMBLING. IF YOU DO FIND THAT SOMETHING IS MISSING,DO NOT CONTINUE ASSEMBLY. PLEASE CONTACT YOUR SUPPLIER IMMEDIATELY.			
	<u>A</u>	Base Lift Strap	1 pc				

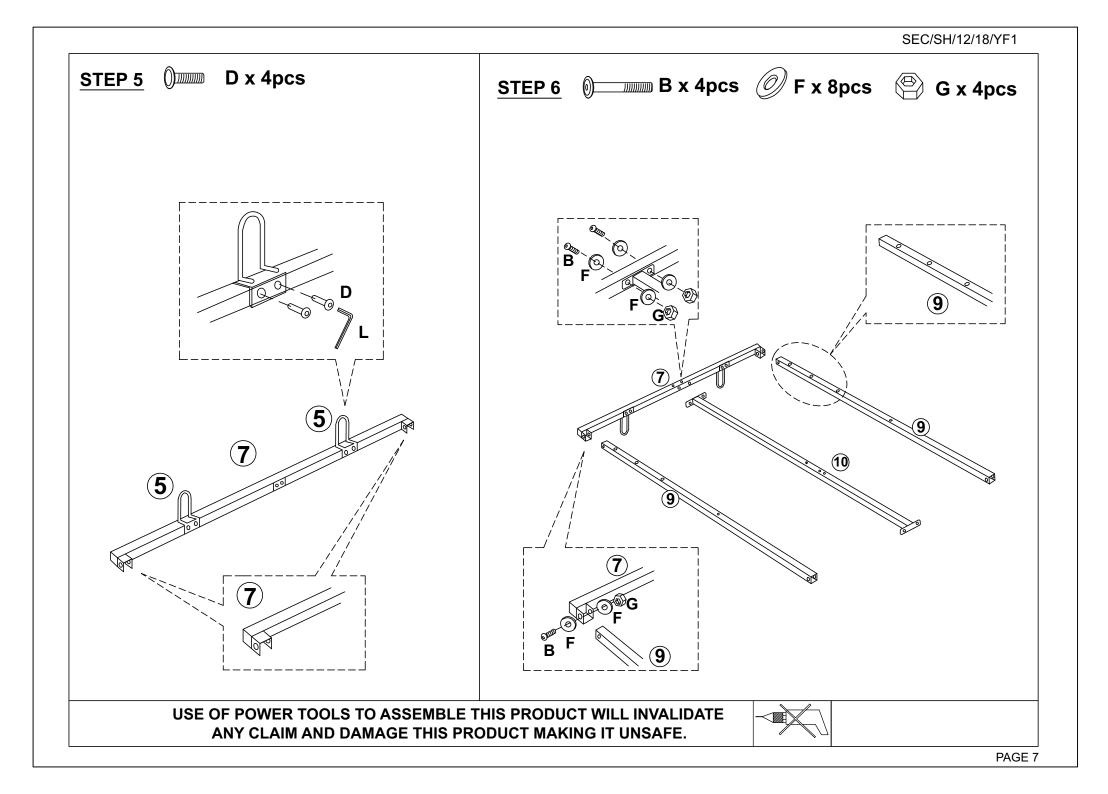
ANY CLAIM AND DAMAGE THIS PRODUCT MAKING IT UNSAFE.

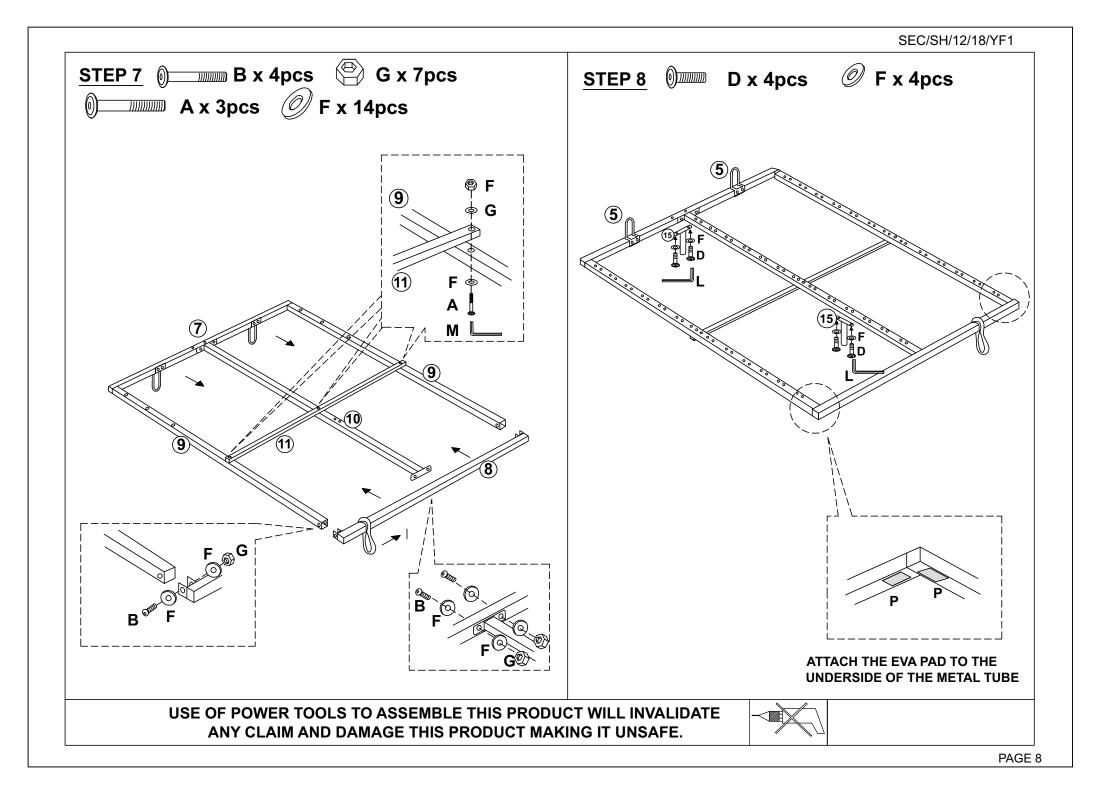




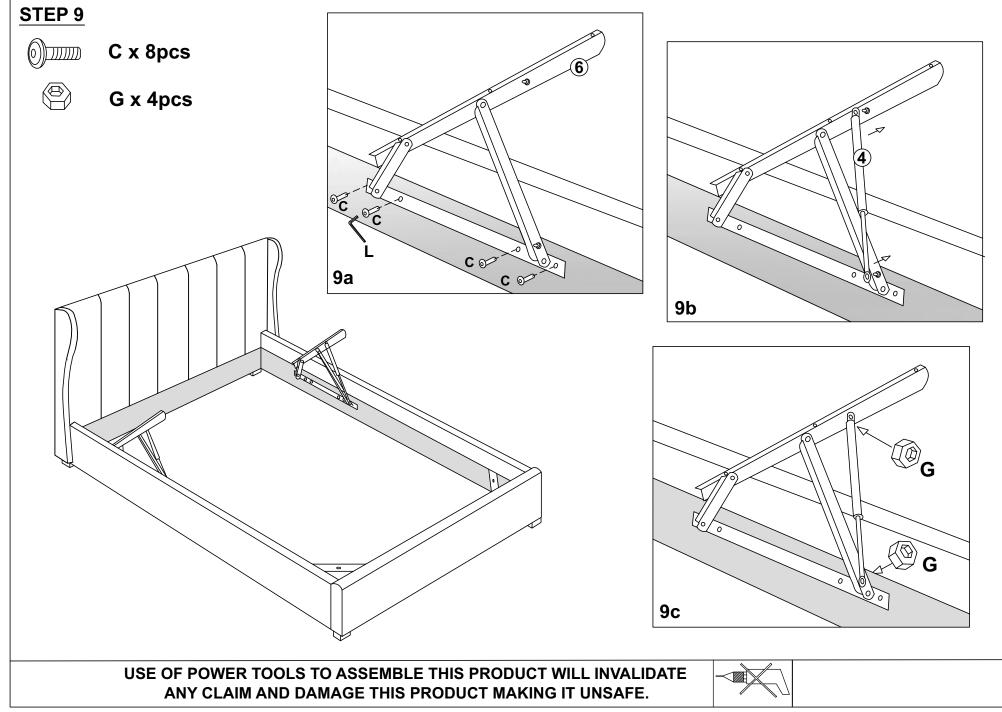
SEC/SH/12/18/YF1







SEC/SH/12/18/YF1



SEC/SH/12/18/YF1

