AMELIA 3' BED ASSEMBLY INSTRUCTIONS





FOR DOMESTIC USE ONLY IMPORTANT PLEASE READ BEFORE YOU CONTINUE FURTHER

THE PRODUCT YOU HAVE PURCHASED WILL GIVE YOU MANY YEARS OF SERVICE IF YOU FOLLOW THE GUIDELINES FOR ITS SAFE ASSEMBNLY AND PERIODIC MAINTENANCE AND CLEANING.

ASSEMBLE ON A SOFT CLEAN SURFACE.

DO NOT USE ANY TOOLS OTHER THAN THOSE SHOWN.

ANY SPANNERS OR ALLEN KEYS REQUIRED ARE INCLUDED WITH THE FITTINGS KIT.

DO NOT FOR ANY REASON USE A POWER TOOL TO ASSEMBLE THIS PRODUCT . ITS USE WILL INVALIDATE ANY CLAIM YOU MAY HAVE AND COULD MAKE THIS PRODUCT UNSAFE.

DEPENDING ON THE AMOUNT OF USE THIS PRODUCT RECEIVES IT MAY BE NECESSARY TO TIGHTEN UP THE FIXINGS FROM TIME TO TIME. THIS IS COMPLETELY NORMAL FOR ANY FLAT PACK FURNITURE.

FOR CLEANING YOU MAY USE A DAMP CLOTH(NOT WET). DO NOT USE POLISH, DETERGENT OR CHEMICAL CLEANERS.

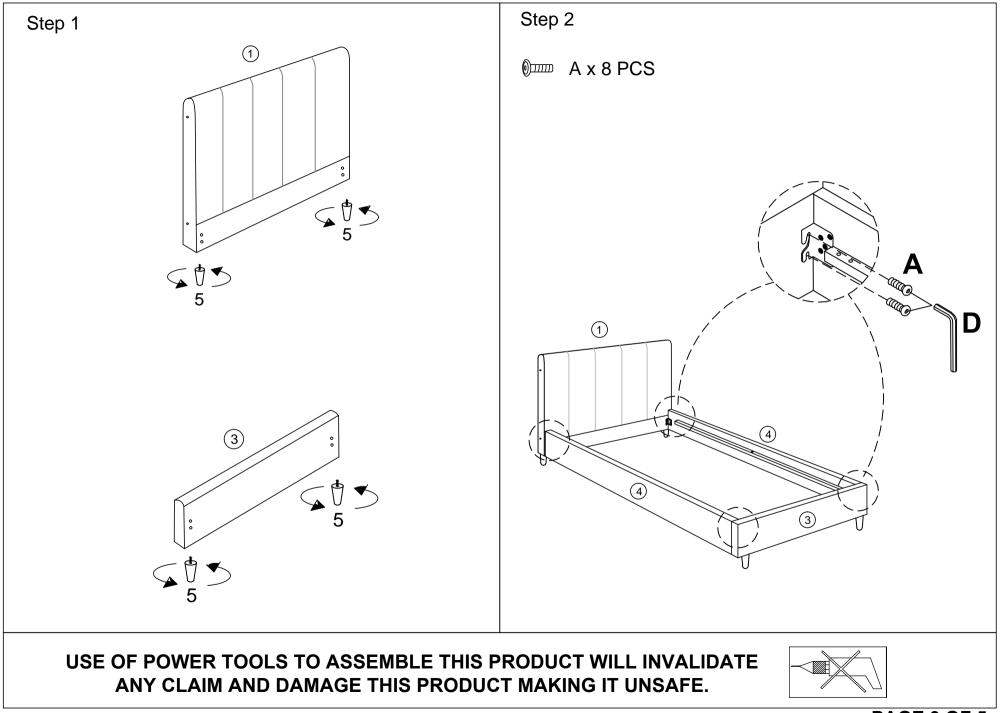
THIS PRODUCT MAY STAIN OR MARK IF ALLOWED TO COME INTO CONTACT WITH WET OR DAMP OBJECTS AS MATERIALS USED HAVE NOT BEEN SCOTCH GUARDED.

THE SURFACE OF THIS ITEM IS NOT HEAT RESISTANT, ALWAYS USE A PLACE MAT UNDER **HOT** OR COLD ITEMS. PREVENT MARKING

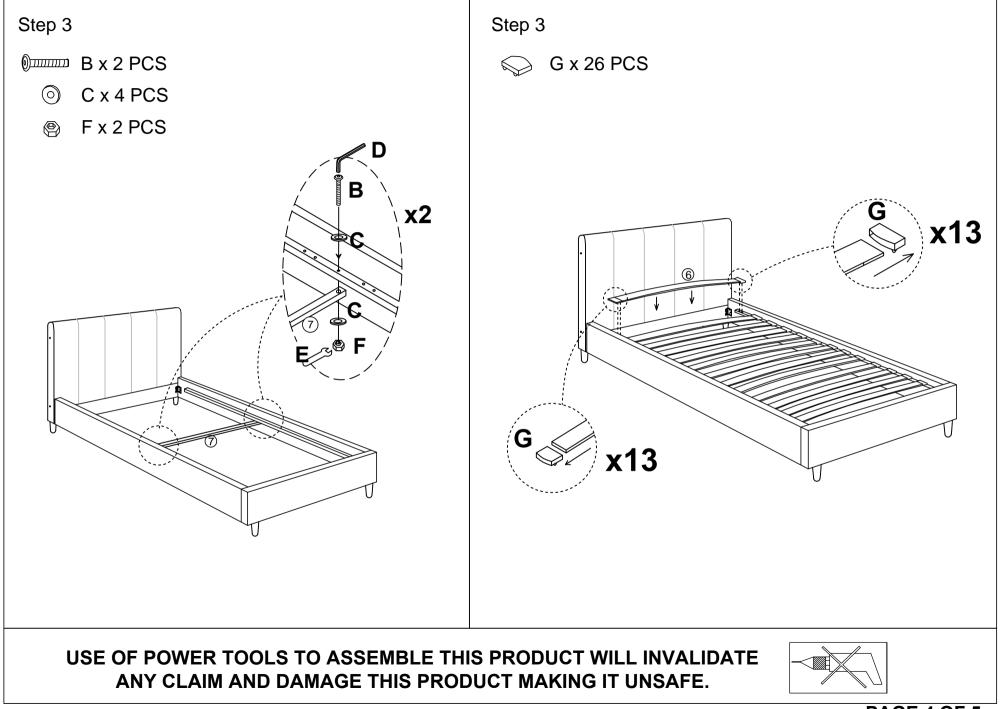
PARTS LIST					HARDWARE LIST(LOCATED WITHIN CARTON 2)				
		\square	·			А	0,11111	5/16 X 25MM BOLT	8 PCS
	i			:		В	0	5/16 X 45MM BOLT	6 PCS
	(1)	(2a)	(2b)	(3)		С	Ø	M8 WASHER	8 PCS
		(H)				D		ALLEN KEY	1 PC
B	(4)	(5)	(6)	(7	")	E	Z	SPANNER	1 PC
Carton 1						F		NUT	2 PCS
1	HEADBOARD				1 PC	CARTON 1			
2a	LEFT WING 1				1 PC				
2b	RIGHT WING				1 PC	0	\frown	PLASTIC CAP	
3	FOOTBOARD				1 PC	G			26 PCS
5	WOODEN FEET				4 PCS	— PLEASE CHECK THAT YOU HAVE ALL THE PARTS			
6	WOODEN SLAT 13 F				13 PCS				
Carton 2						DO FIND THAT SOMETHING IS MISSING, DO NOT			
4	SIDE RAIL				2 PCS	CONTINUE ASSEMBLY. PLEASE CONTACT YOUR SUPPLIER IMMEDIATELY.			
	7 CENTRE CROSS RAIL				1 PC				

USE OF POWER TOOLS TO ASSEMBLE THIS PRODUCT WILL INVALIDATE ANY CLAIM AND DAMAGE THIS PRODUCT MAKING IT UNSAFE.

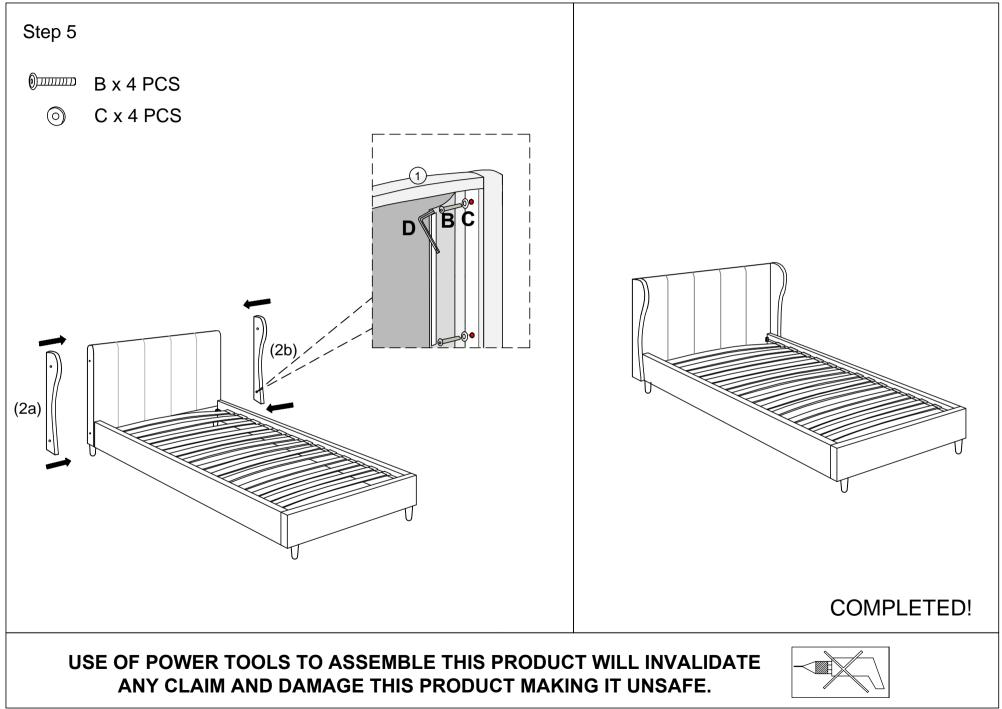




PAGE 3 OF 5



PAGE 4 OF 5



PAGE 5 OF 5